

Series 536 PLCC Test & Burn-in Zero Insertion Force Sockets (cont.)

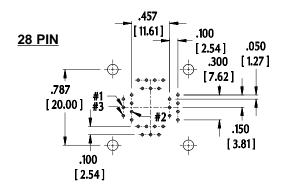
- All footprints shown are top view (component side), with latch side on left, hinge side on right.
- Footprint tolerances:

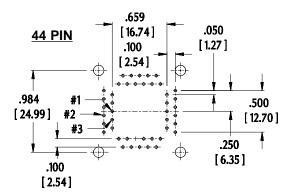
Row-to-row: ± .003 [± .08]

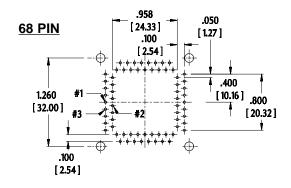
Pin-to-pin: \pm .003 [\pm .08] non-cumulative.

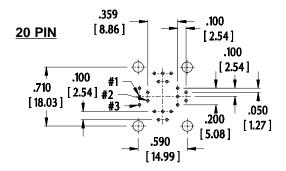
- Suggested pin mounting holes: $.032 \pm .002$ [.81 ± .05] diameter.
- Suggested socket mounting holes: .125 [3.18] dia.

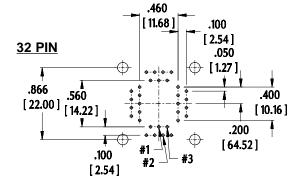
See Data Sheet No. 10006 for additional information.

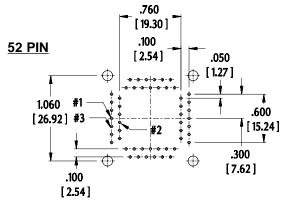


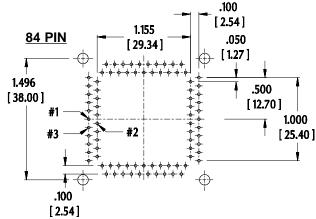














Käppelinstraße 12

Tel. +49 (0) 7621 78011 info@sibalco.de D-79576 Weil am Rhein Fax +49 (0) 7621 78013 www.sibalco.de

10007 REV.B